RU4TG

GLASS PASSIVATED FAST RECOVERY RECTIFIER

VOLTAGE: 1300V CURRENT: 3.0A



FEATURE

Molded case feature for auto insertion
High Switching Capability
Low leakage current
High surge capability
High temperature soldering guaranteed
250℃ /10sec/0.375" lead length at 5 lbs tension
Glass Passivated chip

MECHANICAL DATA

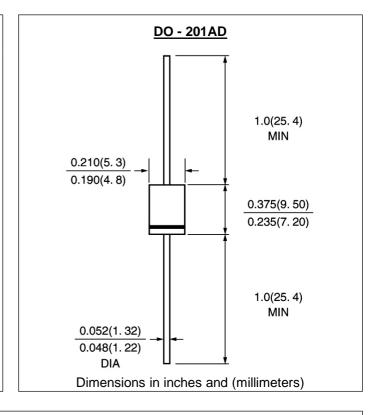
Terminal: Plated axial leads solderable per MIL-STD 202E, method 208C

Case: Molded with UL-94 Class V-0 recognized Flame

Retardant Epoxy

Polarity: color band denotes cathode

Mounting position: any



MAXIMUM RATINGS AND ELECTRICAL CHARACTERISTICS

(single-phase, half-wave, 60HZ, resistive or inductive load rating at 25℃, unless otherwise stated)

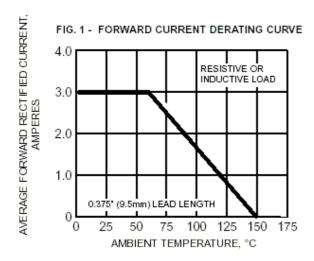
	SYMBOL	RU4TG	units
Maximum Recurrent Peak Reverse Voltage	Vrrm	1300	V
Maximum RMS Voltage	Vrms	910	V
Maximum DC blocking Voltage	Vdc	1300	V
Maximum Average Forward Rectified Current 3/8" lead length at Ta =55℃	If(av)	3.0	А
Peak Forward Surge Current 8.3ms single half sine-wave superimposed on rated load	Ifsm	125	А
Maximum Instantaneous Forward Voltage at rated forward current	Vf	1.8	V
Maximum full load reverse current full cycle at T _L =75℃	Ir(av)	30	μA
Maximum DC Reverse Current at rated DC blocking voltage $T_L = 55^{\circ}$	lr	5.0	μA
		100.0	μA
Typical Junction Capacitance (Note 1)	Cj	50.0	pF
Maximum Reverse Recovery Time (Note 2)	Trr	150	nS
Storage and Operation Junction Temperature	Tstg, Tj	-55 to +150	C

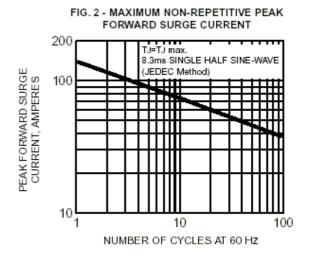
Note:

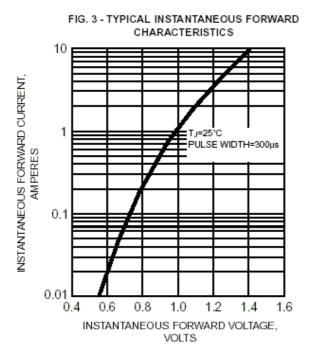
- 1. Measured at 1.0 MHz and applied voltage of 4.0Vdc
- 2. Test Condition If **=**0.5A, Ir **=**1.0A, Irr **=**0.25A

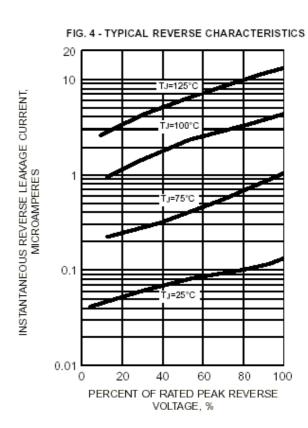
Rev.A1 www.gulfsemi.com

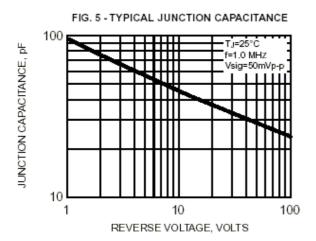
RATINGS AND CHARACTERISTIC CURVES RU4TG











Rev.A1 www.gulfsemi.com